2 Refrigerated / heating circulating baths and recirculating chillers

> Optima<sup>™</sup> range Refrigerated circulating baths

RC series Recirculating chillers



# Optima refrigerated / heating baths and circulators

Cost-effective and efficient multi-purpose systems for low temperature applications.

- Powerful precision cooling whether used in open-loop or closed-loop format
- Combining legendary quality, reliability and design for everyday usage

   useful features, straightforward maintenance, compact design
- Robust, durable construction for longevity, reliability and long-term low cost of ownership
- A comprehensive range 18 models to cover basic through to sophisticated needs
- Market leading 3 year warranty



## **Operating temperature**

The four Grant Optima<sup>™</sup> thermostats can be combined with Grant refrigeration units to provide a choice of 18 models. The colour-coded summary table on p. 2.4 shows you the temperature range of each combination.

The following page showcases our most popular model, the versatile mid-range TC120-R2.

#### Liquids

We recommend the following liquids for use with refrigerated thermostatic baths and circulators:


-50 to 50°C:	Silicone oil – low viscosity
	(Bayer silicone M3)
-30 to 30°C:	50% water 50% antifreeze
	(inhibited ethylene glycol)
0 to 30°C:	80% water 20% antifreeze
	(inhibited ethylene glycol)
5 to 99.9°C:	Water

Refrigerated / heating circulating baths » TC120-R2 mid range showcase

## showcase – mid range example Model TC120-R2 range -25 to 100°C, stability ±0.1°C

# Our most popular model – a versatile system for the laboratory, with a comprehensive specification to suit most low temperature applications.

- Optima<sup>™</sup> digital thermostat (TC120) for precise temperature control
- Cooling/heating range -25°C to 100°C
- Stability ±0.1°C
- Easy to use rotary dial and two function keys



Applications:

University research/teaching - temperature control of external equipmement including: spectrophotometers & refractometers. Circulation of temperature control fluid to jacketed vessels, cooling crystallisation vessels

 Industrial laboratories - temperature probe calibration, product testing, product QC, temperature control of external equipment

# Factors to consider when choosing your system

#### Do you need to immerse samples within a tank?

Consider the working area required. The table on p. 2.4 shows the dimensions of the top opening and the min/max liquid depths

Cooling power required at a given temperature

For example, if your operating temperature is 0°C, and you need 500 W cooling power, you will need the R4 (or R5) refrigeration unit with any of the controllers. Alternatively to calculate the power required use the following formula:

$$W = \frac{V \times T \times K}{60 \times t(mins)}$$

Cool-down time required to reach that temperature

Calculate the cool-down time required according to the following formula, and refer to the cool down curves for individual performance.

 $t(mins) = \frac{V \times T \times K}{60 \times W}$ 

Do you need to control the temperature of/remove the heat from an external device?

1. Consider the pump requirement. Liquid flow rate is critical in order to maintain adequate exchange of heat within the external system. Flow rate is dependent on the restrictions within the system. Factors which cause a pressure drop are height, length, pipe bore and the number and angle of bends within the system. To maintain sufficient flow in a highly restricted system, a high pressure pump is required. The integral pumps in the Optima<sup>™</sup> series thermostats are satisfactory for most laboratory applications; for more powerful pump requirements select either of the Grant accessory vertical turbine pumps (VTP).

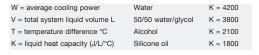
**2**. Consider whether you need to control the temperature within the external apparatus. For external temperature control choose TX150 or TXF200 controller and an external temperature probe.

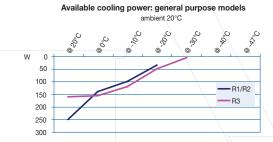
Do you require temperature ramping?

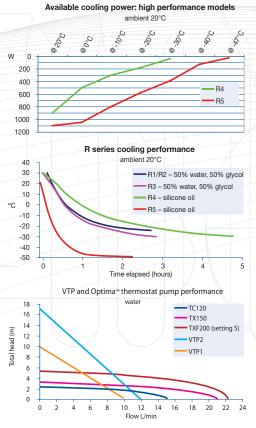
If yes, choose TX150 or TXF200 controller and Labwise accessory software. For refrigeration on/off control by programmable relay choose refrigeration units R2 to R5.

What other features do you require?

Consider the numerous features offered by the four Optima<sup>™</sup> series controllers, and select the controller that meets your needs.







### Refrigerated / heating circulating baths » Models, options and accessories

Refrigerated / hea	ting circulating ba	ths – models,	options and ac	ccessories		
Effective operating temperature range (refrigeration unit + thermostat) 0°C to 100°C -25°C to 100°C -30°C to 100°C -47°C to 100°C		Key to symbols       ■       fixed over temperature cutout         Image: display       Image: display       Image: display       Image: display         Image: Image: Image: display       Image: display       Image: display       Image: display       Image: display         Image: Image: display         Image: Image: display       Image: display				
		Thermostatic	control units			
		General pur	pose digital	Advanced digital		
			TC120	TX150	TXF200	
		2.5 kg h: 335 mm d: 172 mm w: 120 mm	2.5 kg h: 335 mm d: 172 mm w: 120 mm	3 kg h: 345 mm d: 172 mm v: 120 mm	3 kg h: 345 mm d: 172 mm w: 120 mm	
Refrigeration units						
Capacity (L) Outer tank dimensions	<ul> <li>Working area (I x w)</li> <li>Min/max liquid depths</li> <li>Weight</li> </ul>	<b>@</b> =2	础@∎₩₽₫2			
R1 – 5 L stainless steel h: 410 mm d: 410 mm w: 230 mm	• 110 x 145 mm • 85/140 mm • 20 kg	T100-R1	TC120-R1	TX150-R1	TXF200-R1	
R2 – 5 L stainless steel h: 410 mm d: 410 mm w: 230 mm	• 110 x 145 mm • 85/140 mm • 20 kg	T100-R2	TC120-R2 (showcased on page 2.6)	TX150-R2	TXF200-R2	
R3 – 5 L stainless steel h: 410 mm d: 410 mm w: 230 mm	• 110 x 145 mm • 85/140 mm • 21 kg	-	-	TX150-R3	TXF200-R3	
R4 – 20 L stainless steel h: 530 mm d: 490 mm w: 390 mm	• 230 x 305 mm • 85/140 mm • 40 kg	T100-R4	TC120-R4	TX150-R4	TXF200-R4	
R5 - 12 L stainless steel h: 585 mm d: 575 mm w: 415 mm	• 260 x 115 mm • 125/180 mm • 47 kg	T100-R5	TC120-R5	TX150-R5	TXF200-R5	
Options and acce						
Labwise <sup>™</sup> PC software (optional)						
Allows two-way communicati programming and data captu USB cable provided		-	·		1	
External probes (optional)				•	•	
TXPEP flexible plastic probe, 3	3 m cable	-	-		•	
TXSEP stainless steel probe, 3	m cable		- 0	VQ		
Remote switching device (option						
For switching mains powered (up to max. 8 Amps) Vertical turbine pumps (optional		-	-		1	
Low noise, compact design. S connections and special lid fo 12.7 mm VTP 1	Supplied with pipe					
max. pressure	1000 mbar 9 L/min	*		application demands a by the internal pump to		
max. pressure	1650 mbar 12 L/min	4				

Low temperature refrigerated ba	aths	and circulator	s – technical s	specification		
Grant Optima™ thermostats						
= standard		General pur	pose digital	Advance	ed digital	
		T100	TC120	TX150	TXF200	
Stability (DIN 12876) water @ 10°C	°C	±0.1	±0.1	±0.1	±0.1	
-10°C for 50% water, 50% glycol	°C	-	±0.1	±0.1	±0.1	
Uniformity (DIN 12876) water @ 10°C	°C	±0.1	±0.1	±0.1	±0.1	
-10°C for 50% water, 50% glycol	°C	-	±0.1	±0.1	±0.1	
Setting resolution	°C	0.1	0.1	0.1 (0.01 wi	ith Labwise)	
Display		4 digi	digit LED full colour		QVGA TFT	
Timer function	-		1 min to 99 hrs 59 mins	;		
No. stored temperature values		3	3	3	3	
Re-calibration points		2	2	5	5	
Socket for external probe (TXPEP, TXSEP)		-	-	•	•	
Communications interface		-	-	USB / RS232	USB / RS232	
Programmable		-	-	remote via PC / laptop 1 program/30segments	via user interface/remote PC / laptop 10 programs/100segmen	
No. stored programs		-	-	1 x 30 segment	10 x 100 segment	
Relays		-	-	1	1	
Safety over temperature		fixed		adjustable cut-out		
fluid level - float switch		•	•	•	•	
Alarms (can be configured to switch a relay)		-	high (no relay)	high and low	high and low	
Language capability		-	-	EN, FR, DE, IT, SP	EN, FR, DE, IT, SP	
Heater power 230 V	kW	1.3	1.3	1.9	1.9	
120 V	kW	1.4	1.4	1.4	1.4	
Electrical power 230 V	kW	1.4 (50-60 Hz)	1.4 (50 Hz)	2.0 (50 Hz)	2.0 (50-60 Hz)	
120 V	kW	1.5 (50-60 Hz)	1.5 (60 Hz)	1.5 (60 Hz)	1.5 (50-60 Hz)	
Height above tank rim	mm	200	200	200	200	
Depth below tank rim	mm	135	135	135	135	
	/_					
Grant Optima™ thermostat pun	nps	(integral)				

Chan Optima		(in reograd)		
Maximum pressure	water	210	310	530
mbar				
Maximum flow	water	16	18	22 (adjustable flow rate)
L/min				
Pump connector	6 mm bore	fits	9 mm inner diameter	tubing
Pump connector	11 mm bore	fits	15 mm inner diameter	tubing
11111				

## High pressure pumps (optional)

			VTP p	umps
			VTP1	VTP2
Maximum pressure	water	mbar	1000	1650
Maximum flow	water	L/min	9	12
Pipe bore in	nlet/outlet	mm	12.7	12.7
Electrical connection			10 amp IEC	10 amp IEC
Power consumption		W	30	40
Power output to liquid @ 20°C		W	15	22
Safety			thermal fuse	thermal fuse

Note: The optional VTP pumps will transfer additional heat to the baths and reduce the net cooling power of the refrigeration unit. The above figures must be taken into consideration when choosing the refrigeration unit Note: when ordering a VTP pump, please specify which refrigeration base unit it is to be used with

© Grant Instruments (Cambridge) Ltd

Pump connectors (optional)	Part number
Replacement plastic pump inlet/outlet connector. Fits tubing 9mm inner dia. Temp range -50°C to 200°C	P-M6
Replacement plastic pump inlet/outlet connector. Fits tubing 15mm inner dia. Temp range -50°C to 200°C	P-M11
Stainless steel pump inlet/outlet connector, M16 x 1 male. Fits M16 hose. Temp range -50°C to 200°C	M-M16
Metal pump inlet/outlet connector, dual seal super rapid 4mm. Fits semi rigid tubing 4mm outer dia. Temp range -20°C to 100°C	M-SR4
Metal pump inlet/outlet connector, dual seal super rapid 6mm. Fits semi rigid tubing 6mm outer dia. Temp range -20°C to 100°C	M-SR6
Metal pump inlet/outlet connector, dual seal super rapid 8mm. Fits semi rigid tubing 8mm outer dia. Temp range -20°C to 100°C	M-SR8
Metal pump inlet/outlet connector, hose barb 7mm. Fits flexible tubing 7mm inner dia. Temp range -40°C to 120°C	M-HB7
Metal pump inlet/outlet connector, hose barb 9mm. Fits flexible tubing 9mm inner dia. Temp range -40°C to 120°C	M-HB9
Metal pump inlet/outlet connector, hose barb 12mm. Fits flexible tubing 12mm inner dia. Temp range -40°C to 120°C	M-HB12
Metal pump inlet/outlet plate, 1/4 " BSP/G1/4 female. Temp range -50°C to 200°C	M-UC

Grant R series refrige							
standard		R1 R2		R3	R4	R5	
Relay control (refrigeration on/off)			-	•	•	•	•
Refrigerant			R134a	R134a	R134a	R134a	R404a
Drain			-	•	•	•	•
Over temperature cut-out	100°C limit		•	•	•	•	•
Water freezing protection thermost	at		•	•	•	•	•
Refrigeration high pressure switch	27 bar		-	-	-	•	•
Cooling power, ambient 20°C	@ 20°C	W	340	340	160	900	1100
	@ 0°C	W	140	140	150	500	1050
	@ -10°C	W	100	100	120	300	800
	@ -20°C	W	35	35	50	180	580
	@ -30°C	W	-	-	5	40	370
	@ -40°C	W	-	-	-	-	130
	@ -47°C	W	-	-	-	-	25
Electrical power (maximum)	230 V	W	334 (50 Hz)*	334 (50 Hz)*	354 (50 Hz)*	850 (50 Hz)	1400 (50 Hz)
	120 V	W	328 (50-60 Hz)	328 (50-60 Hz)	370 (60 Hz)	780 (60 Hz)	-
EMC emissions		Class	В	В	В	В	В
Capacity		L	5	5	5	20	12

LTC Kits

## LTC2 (TC120 + R2)



The TC120-R2 is available ready assembled with the thermostat mounted on the refrigerator and supplied with insulated tubing\* and clips to form a ready-to-use system





\* LTC2 temperature range is -25°C to 100°C

LTC4 (TX150 + R4)

The TX150-R4 programmable refrigerated circulator is supplied with a thermostat, refrigerator, insulated tubing\* and clips to form a ready-to-use system Self assembly required

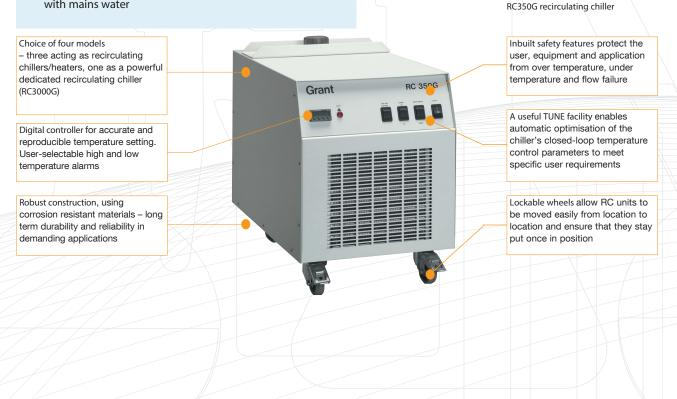
\* LTC4 temperature range -30°C to 100°C

# **Recirculating chillers**

## RC series

Comprehensive range of robust re-circulating chillers delivering a constant flow of temperature-controlled liquid to provide powerful, regulated cooling at -10°C for many types of industrial machinery and scientific apparatus. Suitable for circulation through open and closed systems.

- Temperature range -10°C to 60°C or -5°C to 60°C (model dependent)
- Stability ±0.25°C or ±0.5°C (model dependent)
- Choice of models with different cooling power
   from 350 to 3000W
- Efficient, reliable and cost-effective alternative to cooling with mains water



#### **Applications:**

- Electronics cooling system for etch baths, glass coating for top-up display in aircrafts
- Industry print head cooling for textile industry, calibration system probe
- Academia physics and astronomy lab equipment cooling, sea water cooling for producing ikatite minerals
- Research seed research, cooling of scientific X-ray analytical units, SEM cooling

#### Refrigerated / heating circulating baths » Recirculating chillers » Models and specifications

Products for special low temperature applications – models and specifications						
= standard	Re-circulating chillers – digital control					
	RC350G	RC400G	RC1400G	RC3000G**		
	42 kg h: 510 mm d: 600 mm w: 370 mm	42 kg h: 510 mm d: 600 mm w: 370 mm	53 kg h: 590 mm d: 630 mm w: 380 mm	88 kg h: 640 mm d: 840 mm w: 490 mm		
Temperature rangeambient 20°C°C	-5 to 60		-10 to 60			
Stability (DIN 58966) @ 20°C using water °C		±0.25*		±0.5#		
Display	LED					
Display resolution °C		1.				
Typical cooling power, ambient 20°C @ 20°C W	350	400	1300	3000		
@ 0°C W	120	150	600	1500		
@ -10°C W	-	20	150	575		
Heater power kW	0.1	75	1.5	_**		
Overall consumption 220/240 V W	1.	.5	3.0	2.0		
Liquid flow rate, maximum L/min	15	12	1:	5		
Pump head pressure @ 1 L/min bar	1.6	0.62	1.	6		
Pipe connection, inlet/outlet 3/8" BSP male		•	)			
Reservoir capacity L	1.7	1.7	2.5	1.1		
Safety: - temperature switchable undertemperature thermostat	at					
- temperature fixed over temperature cut-out		•		-		
- level flow-fail device		•				
Electrical supply V		230 (5	0 Hz)			
EMC emissions Class	В	В	А	В		
* with 10 litres of water in the system # with 25 litres of water	in the system					

\* with 10 litres of water in the system \* with 25 litres of water in the system \*\* RC3000G has no heater so can only control against a heat load

#### Accessories for RC series

- RC BYP bypass to overcome flow restrictions (flow < 1 L/min), e.g. in narrow tubes or small cells
- RC PR pressure gauge to assist with setting up cooling systems and monitoring performance
- PRES priming reservoir to simplify priming in a closed loop system which has no filling port available on the RC inlet (not required for RC3000G)
- External probe for remote sensing temperature control. On request only. Specify when ordering, requires modification to chiller
- RC HF9, RC HF12, RC HF17 Rear connecting fittings (pair) for 9, 12 and 17 mm internal diameter hose sizes respectively



# **Wolf Laboratories Limited**

www.wolflabs.co.uk

Tel: 01759 301142

Fax:01759 301143

sales@wolflabs.co.uk



# Use the above details to contact us if this literature doesn't answer all your questions.

# Pricing on any accessories shown can be found by keying the part number into the search box on our website.

The specifications listed in this brochure are subject to change by the manufacturer and therefore cannot be guaranteed to be correct. If there are aspects of the specification that must be guaranteed, please provide these to our sales team so that details can be confirmed.





