

APOLLO SERIES GX-A | GF-A **Precision Balances**

Taking Weighing Precision and Protection to New Heights



DISCOVER PRECISION

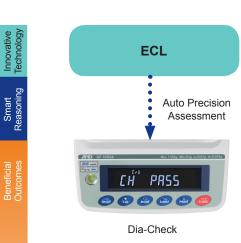
Advanced Technologies Providing Innovative Solutions

Smart SHS Technology

A&D's Smart-Super Hybrid Sensor (SHS) technology is the foundation of the innovative solutions found in the Apollo Series. The Smart sensor improvements stem from better design, construction, and materials, resulting in better performance and turbo stabilization times of 1 second. This increases productivity for all weighing work-flows in both labs and production environments. Smart-SHS also gives higher maintainability with a reduced number of parts while still offering maintenance accessibility, unlike other Mono-type systems which only increase cost of ownership. A&D's easy eccentricity adjustment and hybrid design are two prime examples of this high maintainability. We execute for the highest performance, and keep our customer's bottom-line in mind.



Remarkable cost and time savings at the touch of a button.





Standard deviation



QuickMin-S



Min-S Alert blinks

Electronically Controlled Load (ECL) Innovation

The operator simply holds the mode key to first perform a self diagnostic check and proceed to ECL where internally a repeatability test is performed without use of an external weight. This critically checks the stability of analog-to-digital conversion before applying a controlled load inside the balance (between 0.3% to 3% of the weighing capacity). It does this by altering the equilibrium state of the weigh sensor and takes 10 repeated measurements. The entire process takes only 1.5 minutes versus traditional repeatability procedures which can take up to 10 minutes, ultimately giving greater convenience and time savings to customers.

The ECL technology provides valuable information which *Auto Precision Assessment* (APA) smartly processes into meaningful, beneficial outcomes such as *Dia-Check*, *Standard Deviation*, *Quick Min-S*, and *Min-S-Alert*.

Dia-Check quickly gives users peace of mind to proceed with daily weighing routines, providing a critical pass or fail indication. A powerful, dynamic tool to diagnose, and verify balance performance.

ECL steps it up a notch by producing the most valuable information, the **Standard Deviation** (SD), allowing users to quickly assess the balance performance under any given environment. This is helpful to include in daily SOP checks.

SD also can determine the minimum sample weight with a feature called *QuickMin-S*. QuickMin-S helps to overcome challenges with handling small weights, accessibility to in-line systems, and in tough environmental conditions

ECL goes one step further allowing users to set the minimum sample weight limit and provides a real time alert with *Min-S-Alert*. Users always feel secure knowing they are in compliance of USP 41 and does not limit how often a minimum sample weight can be determined. This gives more flexibility to follow recommendations of USP 1251. What is so remarkable is this can be performed at the touch of a button, within minutes, in challenging conditions, without the need of an external calibration weight.

APOLLO SERIES

Factory Tough-Laboratory Precise

Impact Shock Detection (ISD) Innovation

Often balances can be damaged or errors can occur due to sharp impacts from automated machine loading or operators dropping material onto the pan. The Apollo series educates, prevents and documents such scenarios. ISD visually indicates the magnitudes of impact shocks that a weigh sensor receives at four different levels. It audibly beeps once at Level 3 and twice at Level 4 delivered through the feature of *Impact-Alert*.

This patented technology provides real-time feedback mechanisms that prevent the sensor from being damaged and can ultimately train and influence operator behaviors. ISD smartly strives for operators to have better weighing techniques, while also helping to program or modify loading in-line automated processes. Impact-Alert ensures the investment of the balance is protected, helps to extend the life of balance, reduce repair and replacement cost and ensure productivity can be maintained by reducing downtime.

Real-time feedback prevents the sensor from being damaged.











No Impact Shock

Level 1

Level 2

Level 3

Level 4

ISD takes protection one step higher with **Shock-log** that documents the date, time, and shock level. This enables managers and quality officers to pinpoint the exact moment a critical shock occurred to quickly assess and fix critical failure to get operations back online.

Shock-log pinpoints the exact moment a critical shock occurred to quickly assess and fix critical failure to get operations back online

Overload Protection

The weight sensor is well protected against vertical and transverse static overloading. It won't break due to malfunction of the weighing system's actuator and the resulting excess "E" load. Additionally there are two leaf springs that support the weighing pan of the Apollo series also mitigate impact shocks significantly. A&D once again takes protection to heart ensuring the Apollo series is the same A&D strong, A&D tough you've come to know in labs and factories alike.



Leaf Springs

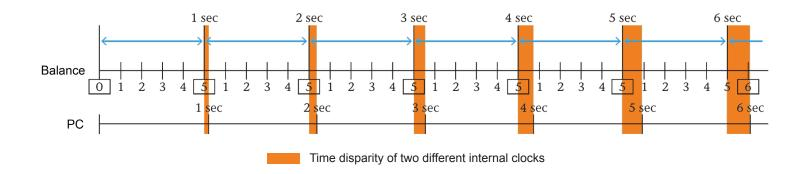
DISCOVER PRECISION

Keeping Your Devices in Sync for Better Accuracy & Precision

Flow Rate Display (FRD) Innovation

Many operators use a stopwatch or PC to determine a flow rate. FRD helps to streamline and improve both by offering a synced solution that improves accuracy and precision in filling or dosing applications. For example, the internal clocks of external devices are never in complete sync with precision balances. Therefore there is a time-clock disparity that is most noticeable when measuring and recording flow rates of pumps, feeders and other devices at short intervals 1. Therefore command speed and refresh rate will cause the PC to intermittently produce irregular values or spikes even if the actual flow rate is constant.

The Apollo series through an *FR-Cal* function calculates, displays, & outputs (WinCT-FRD) the mass flow rate, or the volume flow rate by entering the density of the material. Up to 10 densities can be saved to the device. Both the display refresh rate and interval (set between 1 second and 1 hour) are regulated by the same internal clock of the balance, making measurements free from the irregularity that rise from time clock disparity problem.



Now what is smart about FRD technology is that we can use a comparator function of **FR-Compare** to provide a feedback mechanism to the user if the flow rate is going too fast or too slow or indicate if flow rate is kept within the designated limits.

Lastly, if the worst happened with a power outage during the "loss-in-weight" measurement, the tare value is stored in our non-volatile memory. The remaining amount in the container can be displayed again and the application can continue through our *FR-Secure*. This avoids loss of sensitive materials and lost time.



Flow rate measurement using FRD as opposed to the conventional method

^{*1} Flow rate is determined from the weight variation that occurs during a given interval.

^{*2} When function is activated, the power-on/rezero/tare is toggled off.

APOLLO SERIES

Protecting and Adhering to Good Data Management, Documentation and Compliance Practices

Quick Min-S

From the standard deviation obtained using ECL described earlier, the Apollo series also calculates and indicates the minimum weight at the installation location in accordance with the United States Pharmacopeia (USP) standard.

Min-S Alert

To ensure that the measured sample quantity meets the minimum weight requirement, the Apollo series can display an alert until the sample quantity reaches the value entered as the minimum weight.

Password-Protect

Use of the balance can be password-protected for authorized individuals (up to 11 including one administrator)—the administrator can perform all operations including calibration while other users can make measurements only. Moreover, upon receiving a command to disable its keys, the balance becomes operable only by sending commands from an external device such as a PC.

Automatic Self-Calibration (ASC)

The GX-A can be set to calibrate itself automatically using its internal weight either (1) in response to change in ambient temperature to prevent error due to sensitivity drift, (2) at a set interval time, or (3) at predetermined (up to three) times of the day. Internal calibration can also be performed any time with one key press.

GLP/GMP/GCP/ISO Compliant Output

For documentation requirements, the Apollo series can output its manufacturer, model, serial number, ID number, date + time, space for signature for calibration report, calibration test report, and title & end blocks for a series of weighing results.

Universal Flexi Coms (UFC)

UFC lets you edit serial data output/printout format. With this function, label printing is also made possible by connecting the balance to a commercially-available printer^{*4}, and enabling the arbitrary character strings output.

Statistical Calculation Function (SCF)

The Apollo series can display and output statistical calculation data including number of data, sum, maximum, minimum, range (maximum-minimum), average, standard deviation, and coefficient of variation to facilitate the analysis of measurements.

Gross/Net/Tare Output


On receiving a command or with key operation, the Apollo series outputs the gross, net, and tare values to an external device such as a printer, PC or PLC.

^{*3} The effects of the ambient environmental conditions on repeatability is taken into account, unlike the values shown in catalogs as "ideal" or "typical".

^{*4} Printers can be programmed to print from string sent via RS232C. Cross cables may be required based on the external device.

DISCOVER PRECISION

Advanced and Practical Features



APOLLO SERIES

Options

GXA-03	2nd RS-232C interface ³

GXA-04 Comparator relay output/buzzer/external key input interface*5

Enables signaling check weighing results (5 steps) by buzzer and/or external comparator

(traffic) lights. It also has two jacks for separately-sold foot switches.

Analog output interface*5 0-1 V, or 0.2-1 V for conversion to 4-20 mA. GXA-06

GXA-09 Built-in rechargeable battery (factory-installed/dealer option) *5

10 hours of charging for 14 hours of operation (the remaining battery level will be indicated on the display). The balance can be used while recharging the battery.

GXA-10 Large glass breeze break

Animal weighing pan (for models of 320 g capacity or higher) GXA-12

Use together with the animal weighing (average & hold) mode.

GXA-13 **Density determination kit** (for the 1 mg models only)

Makes weighing the sample in air and in water quicker, easier and more precise. The

GX-A/GF-A series can then perform a density calculation automatically.

Large glass breeze break with built-in fanless ionizer GXA-17

(static eliminator) The fanless ionizer can neutralize even extremely fine powders

without disturbance.

External key input interface with the AX-SW137-PRINT foot switch*5 **GXA-23-PRINT**

GXA-23-REZERO External key input interface with the AX-SW137-REZERO foot switch*5

GXA-23-PLUG External key input interface with the AX-T-314A-S plug*5

USB host interface (factory-installed/dealer option) *5 GXA-24

> Accepts an off-the-shelf USB flash drive to save weighing results in CSV format. External fanless ionizer (static eliminator) *5

Power is supplied from the balance. Activated for a set duration with an IR sensor.

GXA-26 External IR switch*5

For touchless operation of print or re-zero (tare).

FXi-08 Ethernet interface*5



GXA-10 Large Glass Breeze Break



AX-SW137-PRINT

Accessories

GXA-25

AD-1641 Air flow logger

Rechargeable battery unit AD-1682

AD-1683 Static eliminator*6 AD-1684A Electrostatic field meter AD-1687 Weighing environment logger

AD-1688 Weighing data logger

AD-1689 Tweezers for calibration weight AD-1691 Weighing environment analyzer

AD-8127 Compact printer

Serial/Ethernet converter AD-8526

AD-8920A Remote display AD-8922A Remote controller AX-GXA-31 Main unit cover (5 pcs)

AX-USB-9P USB to Serial converter w/9pin to 9pin cable

AD-8529PC-W Bluetooth Converter for PC AD-8529PR-W Bluetooth Converter for Printer





AD-8127 with AD-8529PR-W

c .c			GX-203A	GX-30	03A G	X-403A	GX-603A	GX-1003A	GX-1603A	
Specin	cations	GF-123A	GF-203A	GF-30	03A G	F-403A	GF-603A	GF-1003A	GF-1603A	
Capacity		122 g	220 g	320	g	420 g	620 g	1100 g	1620 g	
Readability		0.001 g								
Repeatabilit	v (std. deviation) 0.001 g					0.002 g (for 1600 g) 0.001 g (for 1000 g)				
Linearity		±0.002 g				±0.	003 g			
Accuracy immediately after internal calibration (for the GX-A series)		± 0.010 g								
Stabilization	n Time	Approx. 1 sec (approx 0.8 sec for 5 g)							Approx 1.5 sec (approx 0.8 sec for 5 g)	
Sensitivity o	Irift	±2 ppm / °C (10 °C to 30 °C / 50 °F to 86 °F, when automatic self-calibration is OFF)								
	Туре	External	GX Internal / GF External							
Calibration	Wt. g.	50 g 100 g	50 g 100 g 200g	50 g 100 200 300	g g (100	50 g 100 g 0 g interval) 400 g	50 g 100 g (100 g interval) 600 g	50 g 100 g (100 g interval) 1000 g	50 g 100 g (100 g interval) 1600 g	
Display										
Display Ref	ay Refresh Rate 5 times / second, 10 times / second or 20 times / second									
Units of Measure ⁱⁱ		g (gram), oz (ounces), lb (pound), lb-oz (pound-ounce), ozt (troy ounce), ct (metric carat), mom (momme), dwt (pennyweight), gr (grain), pcs (counting mode), % (percent mode), SG (specific gravity), and a user-programmable unit.								
Counting	Min unit mass	0.001 g								
mode	Number of samples	5, 10, 25, 50 or 100 pieces								
Percent	Min 100% ref mass	0.100 g								
mode	Min 100% display	0.01%, 0.1% or 1% (depends on the reference mass stored)								
Operating e	nvironment			5 °C to 40 °C			ss (no condensation)			
Power supp	ly / consumption	AC adapter / approx. 30 VA								
	ition Interface					2C and USB				
Weighing pa					128 mm ×	128 mm / 5 × 5	n			
Dimensions (W × D × H)		212 (W) × 317 (D) × 93 (H) mm / 8.3 (W) × 12.5 (D) × 3.7 (H) in								
Net weight		Approx. 5 kg / 11 lb								
Spacifi	cations		GX-2002A	GX-3002A	GX-4002A	GX-6002/	GX-10002	GX-6001A	GX-10001A	
Specili	cations	GF-1202A	GF-2002A	GF-3002A	GF-4002A	GF-6002	GF-10002 <i>F</i>	GF-6001A	GF-10001A	
Capacity		1220 g	2200 g	3200 g	4200 g	6200 g	10200 g	6200 g	10200 g	
Readability			0.01 a							

C:E			GX-2002A	GX-3002A	GX-4002A	GX-6002A	GX-10002A	GX-6001A	GX-10001A	
Specifications		GF-1202A	GF-2002A	GF-3002A	GF-4002A	GF-6002A	GF-10002A	GF-6001A	GF-10001A	
Capacity		1220 g	2200 g	3200 g	4200 g	6200 g	10200 g	6200 g	10200 g	
Readability			0.01 g						0.1 g	
Repeatabilit	ty (std. deviation)		0.02 g (for 10000 g) 0.01 g (00 5000 g)					0.1 g		
Linearity			±0.02 g ±0.03 g					±0.1 g		
Accuracy immediately after internal calibration (for the GX-A series)		± 0.	± 0.10 g ± 0.15 g			± 0.15 g	(for 5000 g)	± 0.5 g (for 5000 g)		
Stabilization	n Time		Approx. 1 sec (approx 0.8 sec for 50 g)				Approx 1.5 sec (approx 0.8 sec for 50 g) (approx 0.8 sec for 50 g)			
Sensitivity of	Irift		±2 ppm / °C (10 °C to 30 °C / 50 °F to 86 °F, when automatic self-calibration is OFF)							
	Туре	External GX Internal / GF External								
Calibration	Wt. g.	500 g 1000 g	500 g 1000 g 2000g	500 g 1000 g 2000 g 3000 g	500 g 1000 g (1000 g interval) 4000 g	500 g 1000 g (1000 g interval) 6000 g	500 g 1000 g (1000 g interval) 10000 g	500 g 1000 g (1000 g interval) 6000 g	500 g 1000 g (1000 g interval) 10000 g	
Display Reverse Backlit LCD (Character height: 17.8 mm)										
Display Ref	resh Rate	5 times / second, 10 times / second or 20 times / second								
Units of Mea	asure ⁱⁱ	g (gram), oz (ound				metric carat), mom gravity), and a user-	(momme), dwt (penny programmable unit.	weight), gr (grain),		
Counting	Min unit mass		0.01 g					0.1 g		
mode	Number of samples	5, 10, 25, 50 or 100 pieces								
Percent	Min 100% ref mass			1.00 g					10.0 g	
mode	Min 100% display	0.01%, 0.1% or 1% (depends on the reference mass stored)								
Operating e	nvironment		5 °C	to 40 °C / 41 °F to	104 °F, 85% R.H.	or less (no conde	nsation)			
Power supp	ly / consumption			AC	adapter / approx.	30 VA				
Communica	ation Interface				RS-232C and US	SB				
Weighing pa	an size			165 n	nm × 165 mm / 6.5	5 × 6.5 in				
Dimensions	(W × D × H)	212 (W) × 317 (D) × 93 (H) mm / 8.3 (W) × 12.5 (D) × 3.7 (H) in								
Net weight					Approx. 5 kg / 11	lb				
Under stabl	e environment (no rapid to	emperature/humid	ity change, vibratio	n, draft, magnetis	m, static, etc). The	e mass of the inter	nal weight may vary	with age.		

i Under stable environment (no rapid temperature/humidity change, vibration, draft, magnetism, static, etc). The mass of the internal weight may vary with age. ii One additional unit from tael (Singapore/HK jewelry/Taiwan/China), tola or Newton can be added upon request.



































GX-A GF-A Internal External Calibration Calibration

A&D INSTRUMENTS









































Weighing



Statistical

Calculation



Comparator Underhook Function









Wolf Laboratories Limited

www.wolflabs.co.uk

Tel: 01759 301142

Fax:01759 301143

sales@wolflabs.co.uk







Use the above details to contact us if this literature doesn't answer all your questions.

Pricing on any accessories shown can be found by keying the part number into the search box on our website.

The specifications listed in this brochure are subject to change by the manufacturer and therefore cannot be guaranteed to be correct. If there are aspects of the specification that must be guaranteed, please provide these to our sales team so that details can be confirmed.





